# HARRIS DOLL



Field Dates: May 18-19, 2022

#### SURVEY METHOD

This survey was conducted online within the United States from Field Dates: May 18-19, 2022 among **1,963 registered voters** by The Harris Poll. Results were weighted for age within gender, region, race/ethnicity, marital status, household size, income, employment, education, political party, and political ideology where necessary to align them with their actual proportions in the population. Propensity score weighting was also used to adjust for respondents' propensity to be online.

The poll was supervised by pollsters: **Mark Penn** (Chairman, The Harris Poll) **Dritan Nesho** (CEO, HarrisX) **Stephen Ansolabehere** (Professor and CAPS Director Emeritus, Harvard University)

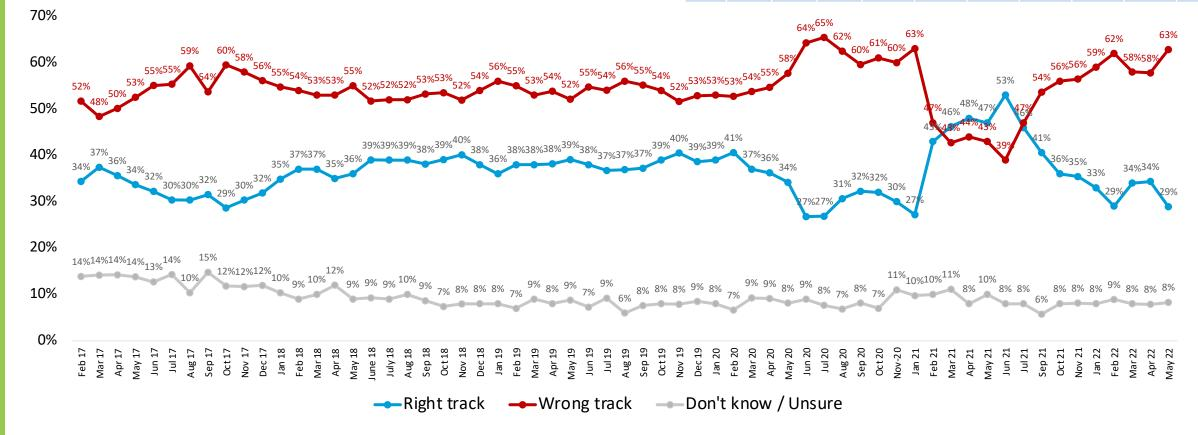
### APPROVAL AND MOOD OF COUNTRY

#### PERCEPTIONS OF THE COUNTRY ARE VOLATILE AND BLEAK, WITH LESS THAN ONE-THIRD INDICATING WE ARE ON THE RIGHT TRACK

% Who Say "Right Track"

|     | 6/21 | 7/21 | 9/21 | 10/21 | 11/21 | 01/22 | 02/22 | 03/22 | 04/22 | 05/22 |
|-----|------|------|------|-------|-------|-------|-------|-------|-------|-------|
| GOP | 32%  | 28%  | 19%  | 11%   | 18%   | 14%   | 12%   | 13%   | 14%   | 12%   |
| DEM | 81%  | 73%  | 71%  | 66%   | 60%   | 58%   | 53%   | 62%   | 62%   | 54%   |
| IND | 44%  | 32%  | 29%  | 28%   | 26%   | 28%   | 20%   | 24%   | 23%   | 18%   |



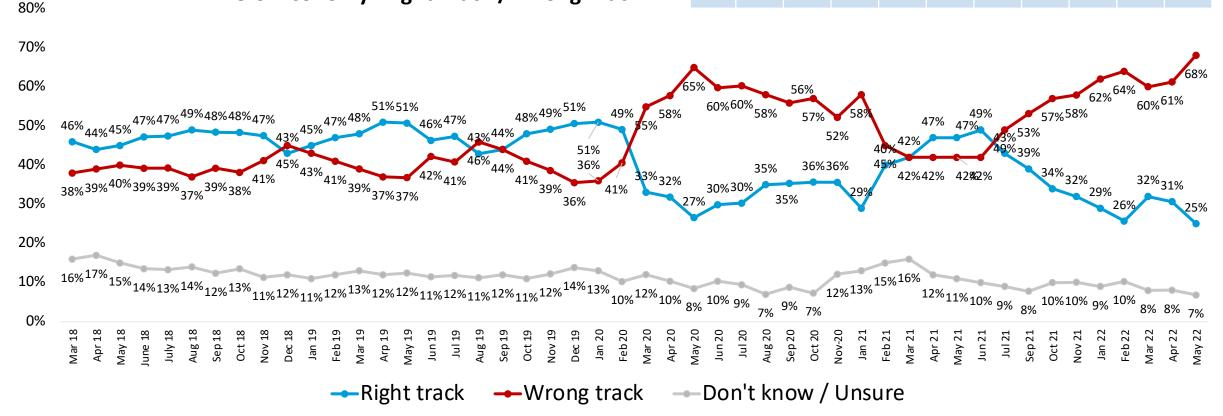


#### VOTERS HOLD SIMILAR NEGATIVE VIEWS AROUND THE DIRECTION OF THE ECONOMY, WHICH ARE ALSO GROWING

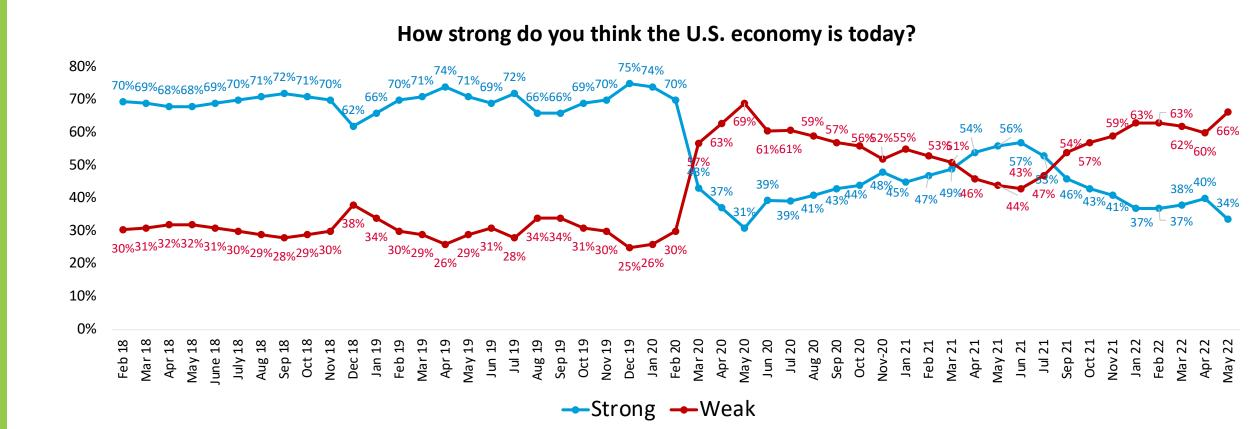
U.S. Economy: Right Track / Wrong Track

% Who Say "Right Track"

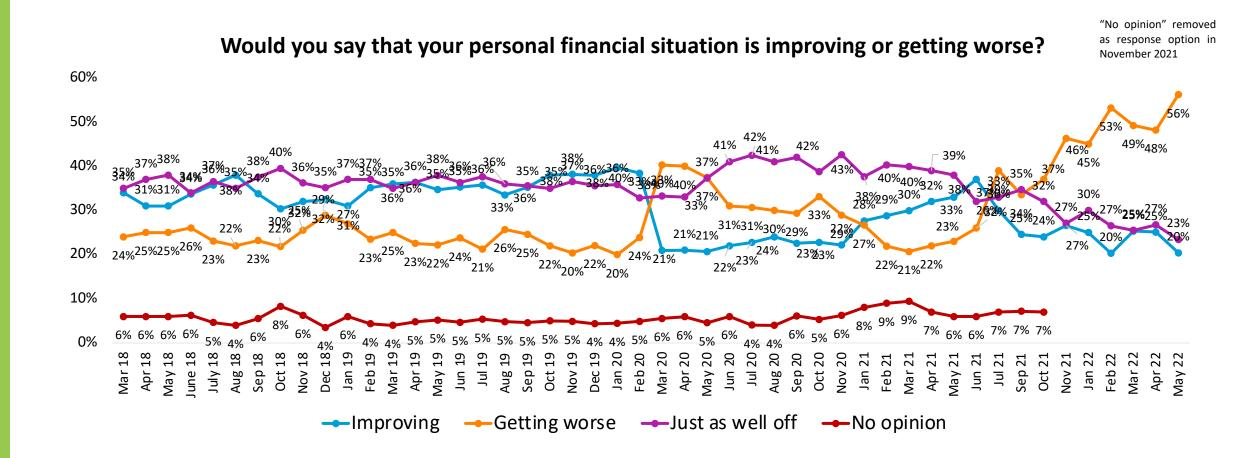
|     | 6/21 | 7/21 | 9/21 | 10/21 | 11/21 | 01/22 | 02/22 | 03/22 | 04/22 | 05/22 |
|-----|------|------|------|-------|-------|-------|-------|-------|-------|-------|
| GOP | 29%  | 28%  | 20%  | 11%   | 16%   | 13%   | 9%    | 13%   | 11%   | 10%   |
| DEM | 71%  | 67%  | 66%  | 60%   | 55%   | 50%   | 49%   | 57%   | 58%   | 47%   |
| IND | 45%  | 30%  | 29%  | 27%   | 24%   | 23%   | 15%   | 22%   | 19%   | 17%   |



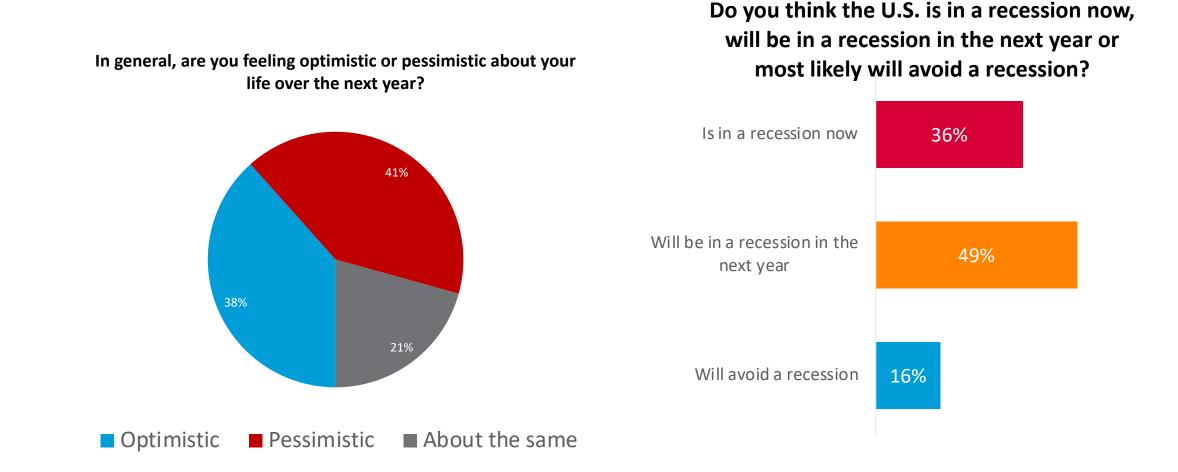
#### PERCEIVED STRENGTH OF U.S. ECONOMY REMAINS LOW



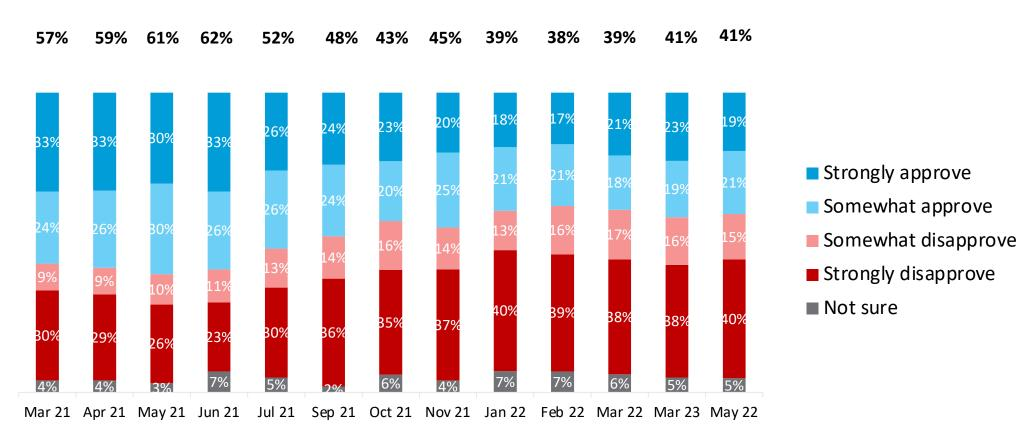
# MORE THAN HALF OF VOTERS SAY THEY ARE FINANCIALLY 'GETTING WORSE' – THE HIGHEST RECORDED PERCENTAGE TO DATE IN OUR POLL



#### VOTERS TODAY ARE NOT OPTIMISTIC AND WORRY OF AN IMPENDING RECESSION



#### BIDEN'S APPROVAL REMAINS LARGELY STEADY AT AROUND 40 PERCENT



#### **President Biden Overall Approval**

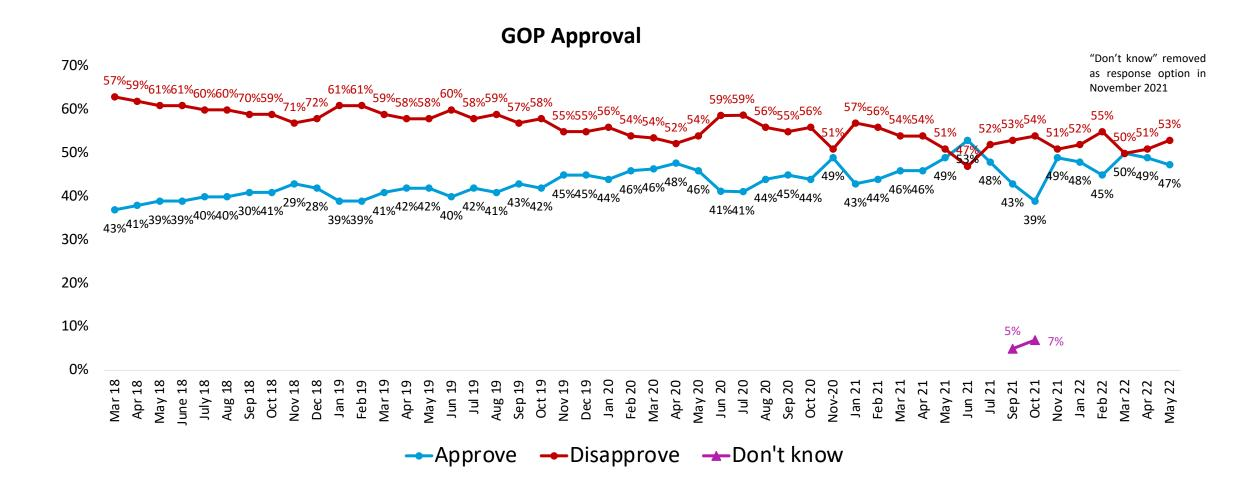
M3ALT. Do you approve or disapprove of the job Joe Biden is doing as President of the United States?

# MOST VOTERS DO NOT APPROVE OF BIDEN IN ANY GIVEN AREA, WITH REACTING TO COVID BEING THE EXCEPTION

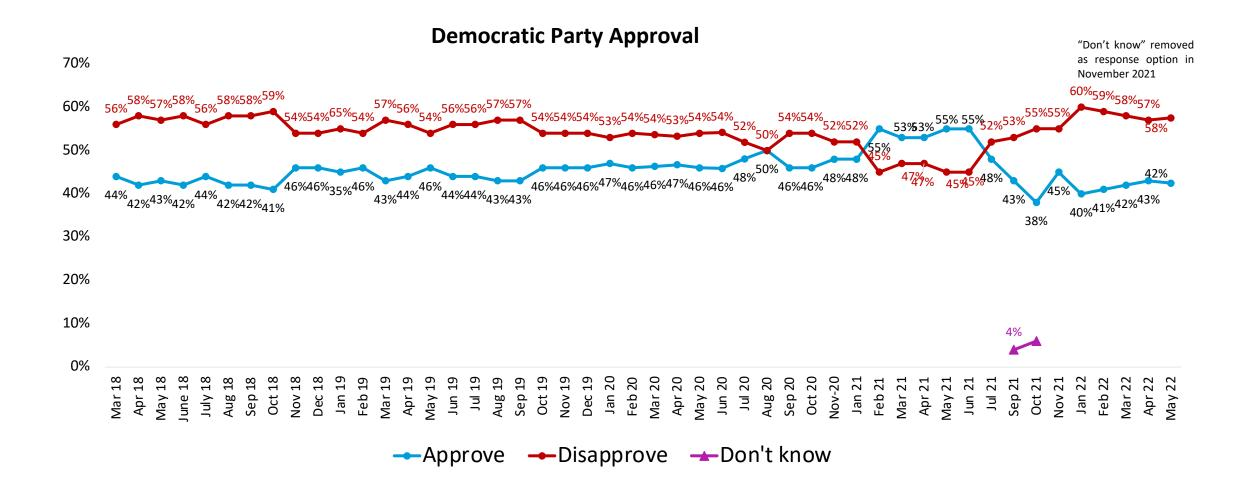
#### Approve Biden on... (Strongly or Somewhat Approve)

| May   | January<br>2021<br>(Trump) | February<br>2021<br>(Biden) | March<br>2021 | April 2021 | May 2021 | June 2021 | July 2021 | Sept 2021 | Oct 2021 | Nov 2021 | Jan 2022 | Feb 2022 | Mar 2022 | Apr 2022 | May 2022 |
|---|----------------------------|-----------------------------|---------------|------------|----------|-----------|-----------|-----------|----------|----------|----------|----------|----------|----------|----------|
| The Economy   | 56%                        | 61%                         | 60%           | 60%        | 62%      | 61%       | 54%       | 44%       | 40%      | 41%      | 35%      | 33%      | 35%      | 38%      | 35%      |
| Stimulating<br>Jobs                                     | 58%                        | 58%                         | 59%           | 59%        | 62%      | 61%       | 57%       | 46%       | 44%      | 45%      | 41%      | 38%      | 39%      | 46%      | 44%      |
| Fighting<br>Terrorism                                   | 55%                        | 59%                         | 59%           | 58%        | 59%      | 59%       | 54%       | 41%       | 39%      | 40%      | 38%      | 34%      | 36%      | 43%      | 41%      |
| Immigration   | 52%                        | 56%                         | 48%           | 52%        | 53%      | 52%       | 49%       | 40%       | 35%      | 35%      | 34%      | 32%      | 34%      | 38%      | 38%      |
| Foreign<br>Affairs                                      | 52%                        | 61%                         | 56%           | 58%        | 58%      | 59%       | 53%       | 40%       | 39%      | 39%      | 35%      | 33%      | 38%      | 41%      | 40%      |
| Administering<br>the Gov't                              | 49%                        | 62%                         | 60%           | 62%        | 61%      | 62%       | 57%       | 45%       | 42%      | 44%      | 40%      | 38%      | 35%      | 44%      | 41%      |
| Reacting to coronavirus                                 | 47%                        | 68%                         | 71%           | 69%        | 70%      | 69%       | 63%       | 52%       | 50%      | 50%      | 44%      | 44%      | 42%      | 52%      | 52%      |
| Dealing with<br>violence and<br>crime in the<br>country |                            |                             |               | 55%        | 56%      | 56%       | 50%       | 41%       | 38%      | 39%      | 36%      | 33%      | 34%      | 39%      | 38%      |
| Handling inflation                                      |                            |                             |               |            |          |           |           |           |          |          | 31%      | 28%      | 33%      | 35%      | 33%      |

#### **GOP APPROVAL IS SLIGHTLY DOWN TO 47 PERCENT**

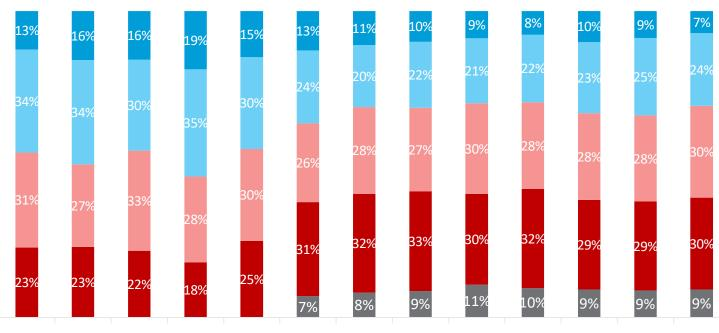


#### DEMOCRATIC PARTY APPROVAL IS STEADY IN THE LOW 40% RANGE



#### **OVERALL CONGRESSIONAL APPROVAL DOWN SLIGHTLY TO 31 PERCENT**

Do you approve or disapprove of the way Congress is doing its job?



39% 49% 46% 54% 45% 36% 31% 32% 30% 30% 34% 34% 31%

Strongly approve
Somewhat approve
Somewhat disapprove
Strongly disapprove
Don't know

March 2April 21May 21 Jun 21 Jul 21 Sep 21 Oct 21 Nov 21 Jan 22 Feb 22 Mar 22 Apr 22 May 22

#### **Favorability of Political Figures**

- Very favorable
- Favorable
- Never heard of them
- No opinion
- Unfavorable
- Very unfavorable

|        | Donald Trump        |                    | 26% | 1     | 7%  | 5%   | 11% |        | 39% | 0   |     |
|--------|---------------------|--------------------|-----|-------|-----|------|-----|--------|-----|-----|-----|
|        | Mike Pence          | 13%                |     | 27%   |     | 149  | %   | 18%    |     | 24% |     |
|        | Bernie Sanders      | 16%                |     | 25%   |     | 15%  | 6   | 15%    |     | 27% |     |
|        | Ted Cruz            | 14%                |     | 23%   |     | 18   | %   | 12%    |     | 27% |     |
| f      | Joe Biden           | 199                | %   | 22%   | 1   | 5% 1 | .3% |        | 39% | 0   |     |
| :<br>S | Hillary Clinton     | 16%                |     | 21%   | 109 | % 1  | L4% |        | 389 | 6   |     |
|        | Ron DeSantis        | 20                 | %   | 15%   |     |      | 24% |        | 9%  | 209 | %   |
|        | Kamala Harris       | 17%                | 6   | 21%   | 8   | 3%   | 12% |        | 39% | 6   |     |
|        | Nancy Pelosi        | 13%                | 2   | .0%   | 10% | 139  | %   |        | 42% |     |     |
|        | Joe Manchin         | 7%                 | 20% |       |     |      | 26% |        | 14% | 1   | 6%  |
| em     | Mike Pompeo         | 9%                 | 16% |       |     | 29   | 9%  | 1      | L4% | 19  | %   |
|        | Chuck Schumer       | 10%                | 17% |       |     | 21%  |     | 14%    |     | 28% |     |
|        | Mitch McConnell     | 8%                 | 17% |       | 18% |      | 219 | %      |     | 29% |     |
| Alexa  | ndria Ocasio-Cortez | 11%                | 17% | 6     |     | 19%  | 1   | .1%    | Ę   | 81% |     |
|        | Tim Scott           | 11%                | 13% |       |     |      | 2   | 29%    | 1   | .1% | 10% |
|        | Anthony Blinken     | 7% 1               | L2% | -     |     |      | 28% | ,<br>) | 11% | 1   | 5%  |
|        | Kyrsten Sinema      | <mark>5%</mark> 12 | 2%  |       |     |      | 275 | %      | 12% | 0   | 13% |
|        | Vladimir Putin      | <mark>4%</mark> 5% | 10% | 6 12% |     |      |     | 64%    |     |     |     |
|        |                     |                    |     |       |     |      |     |        |     |     |     |

|                          | Favorable<br>(NET) | Unfavorable<br>(NET) | NET |
|--------------------------|--------------------|----------------------|-----|
| Donald Trump             | 44%                | 51%                  | -7  |
| Mike Pence               | 40%                | 42%                  | -2  |
| Bernie Sanders           | 41%                | 42%                  | -1  |
| Ted Cruz                 | 38%                | 39%                  | -1  |
| Joe Biden                | 41%                | 52%                  | -11 |
| Hillary Clinton          | 36%                | 53%                  | -17 |
| Ron DeSantis             | 35%                | 29%                  | +6  |
| Kamala Harris            | 38%                | 51%                  | -13 |
| Nancy Pelosi             | 33%                | 55%                  | -22 |
| Joe Manchin              | 26%                | 31%                  | -5  |
| Mike Pompeo              | 26%                | 33%                  | -7  |
| Chuck Schumer            | 27%                | 42%                  | -15 |
| Mitch McConnell          | 25%                | 50%                  | -25 |
| Alexandria Ocasio-Cortez | 27%                | 42%                  | -15 |
| Tim Scott                | 24%                | 21%                  | +3  |
| Anthony Blinken          | 19%                | 27%                  | -8  |
| Kyrsten Sinema           | 17%                | 26%                  | -9  |
| Vladimir Putin           | 10%                | 76%                  | -66 |
|                          |                    |                      |     |

F1. Now we will show you some names and groups. Please indicate if you have a favorable or unfavorable view of that person or group - or if you've never heard of them.

TRUMP, PENCE AND SANDERS ARE TOP THREE

MOST FAVORABLE POLITICAL FIGURES

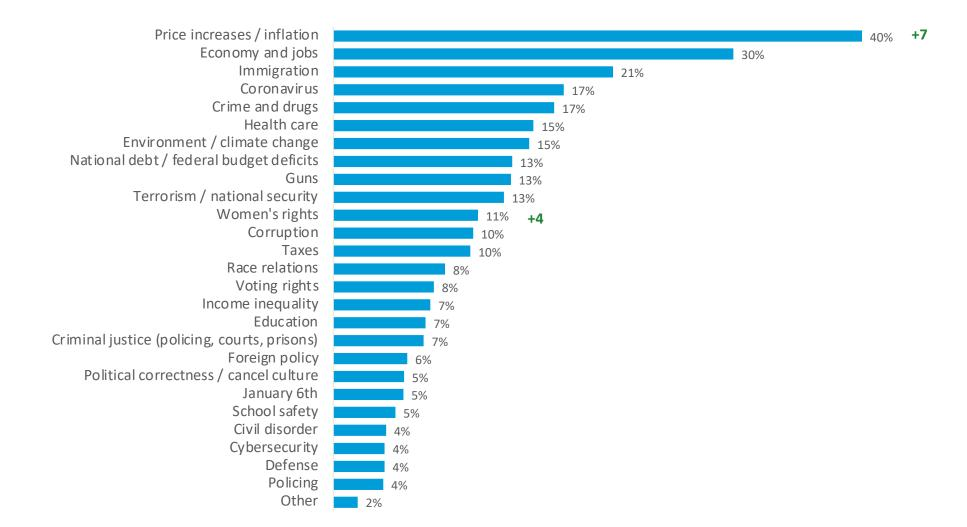
# MILITARY, AMAZON AND POLICE ARE MOST FAVORABLE INSTITUTIONS

|                                 |                             |   |                             | Favorable<br>(NET) | Unfavorable<br>(NET) |
|---------------------------------|-----------------------------|---|-----------------------------|--------------------|----------------------|
|                                 | U.S. Military               | <b>45%</b> 34% 9% <mark>6%</mark>                   | U.S. Military               | 79%                | 12%                  |
| Favorability<br>of Institutions | Amazon                      | <b>35%</b> 41% 8% 9% 6%                             | Amazon                      | 77%                | 15%                  |
|                                 | Police                      | <b>30%</b> 39% 7% 13% 10%                           | Police                      | 69%                | 23%                  |
|                                 | FBI                         | 18%         38%         15%         13%             | FBI                         | 56%                | 28%                  |
|                                 | U.S. Supreme Court          | <b>17%</b> 35% 14% 19% 13%                          | U.S. Supreme Court          | 52%                | 32%                  |
|                                 | Centers for Disease Control | 21%         34%         11%         15%         16% | Centers for Disease Control | 55%                | 31%                  |
| Very favorable                  | NATO                        | <b>19% 36%</b> 21% <b>12% 9%</b>                    | ΝΑΤΟ                        | 54%                | 21%                  |
| Favorable                       | Department of Justice       | 12%         36%         16%         19%         15% | Department of Justice       | 48%                | 35%                  |
| Never heard of them             | Facebook                    | <b>18%</b> 31% 9% 20% 20%                           | Facebook                    | 50%                | 40%                  |
| No opinion                      | Black Lives Matter          | 22%         22%         10%         12%         33% | Black Lives Matter          | 44%                | 44%                  |
| Unfavorable                     | Twitter                     | 11%         22%         21%         23%             | Twitter                     | 33%                | 44%                  |
| Very unfavorable                | China                       | 6%         11%         16%         24%         42%  | China                       | 16%                | 66%                  |
|                                 | Antifa                      | 5%         7%         22%         12%         40%   | Antifa                      | 12%                | 52%                  |
|                                 | Russia                      | 4 <mark>% 6%</mark> 12% 16% 60%                     | Russia                      | 10%                | 76%                  |

F1. Now we will show you some names and groups. Please indicate if you have a favorable or unfavorable view of that person or group – or if you've never heard of them.

#### AFFORDABILITY IS AN INCREASING CONCERN FOR AMERICANS

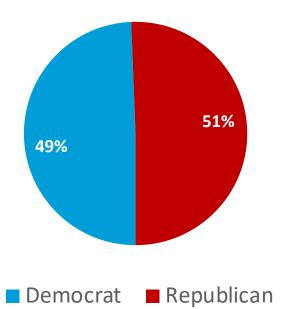
#### What would you say are the most important issues facing the country today? Please select three.



### MIDTERMS & HORSERACE

#### CONGRESSIONAL (GENERIC) HORSERACE REMAINS A DEAD HEAT; DEMOCRATS HAVE MADE SOME GAINS WITH INDEPENDENTS

If the congressional election were held today would you be more likely to vote for a Democrat or a Republican for Congress?



| Row %                               | Democrat | Republican |
|-------------------------------------|----------|------------|
| Democrat                            | 97%      | 3%         |
| Republican                          | 7%       | 93%        |
| Male                                | 46%      | 54%        |
| Female                              | 52%      | 48%        |
| White                               | 42%      | 58%        |
| Black or African American           | 76%      | 24%        |
| Hispanic, Latino, or Spanish origin | 61%      | 39%        |
| 18-34                               | 61%      | 39%        |
| 35-54                               | 52%      | 48%        |
| 55+                                 | 46%      | 54%        |
| Urban                               | 65%      | 35%        |
| Suburban                            | 45%      | 55%        |
| Rural                               | 36%      | 64%        |

#### MOST SAY THEY HAVE DOUBTS ABOUT BIDEN'S MENTAL FITNESS

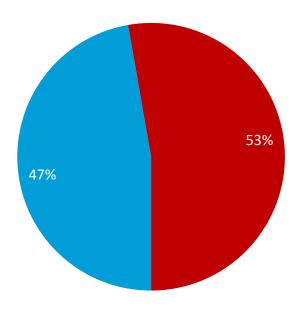
He is

mentally fit

I have

doubts

Is Joe Biden mentally fit to serve as President of the United States or do you have doubts about his fitness for office? (Split sample)

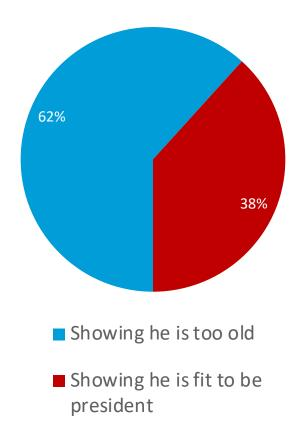


I have doubts about his fitness

He is mentally fit

|  | mentany nt | about his<br>fitness |
|--|------------|----------------------|
| Democrat                                     | 81%        | 19%                  |
| Republican                                   | 17%        | 83%                  |
| Independent<br>+ Other                       | 39%        | 61%                  |
| Male   | 48%        | 52%                  |
| Female                                       | 47%        | 53%                  |
| White  | 43%        | 57%                  |
| Black or<br>African<br>American              | 67%        | 33%                  |
| Hispanic,<br>Latino, or<br>Spanish<br>origin | 52%        | 48%                  |
| 18-34  | 60%        | 40%                  |
| 35-49  | 47%        | 53%                  |
| 50-64  | 36%        | 64%                  |
| 65+  | 49%        | 51%                  |
| Urban  | 61%        | 39%                  |
| Suburban                                     | 43%        | 52%                  |
| Rural  | 39%        | 61%                  |

Do you think Joe Biden is showing he is too old to be President or do you think he is showing he is fit to be president?



| Showing he<br>is too old | Showing he<br>is fit to be<br>president  |
|--------------------------|--|
| 29%                      | 71%  |
| 88%                      | 12%  |
| 72%                      | 28%  |
| 63%                      | 37%  |
| 62%                      | 38%  |
| 67%                      | 33%  |
| 50%                      | 50%  |
| 57%                      | 43%  |
| 62%                      | 38%  |
| 58%                      | 42%  |
| 36%                      | 64%  |
| 65%                      | 35%  |
| 53%                      | 47%  |
| 64%                      | 36%  |
| 75%                      | 35%  |
|                          | is too old<br>29%<br>88%<br>72%<br>63%<br>62%<br>67%<br>50%<br>50%<br>55%<br>55%<br>62%<br>58%<br>36%<br>65%<br>53%<br>64% |

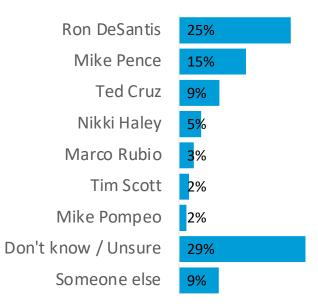
**BID1.** Is Joe Biden mentally fit to serve as President of the United States or do you have doubts about his fitness for office? **BID2.** Do you think Joe Biden is showing he is too old to be President or do you think he is showing he is fit to be president?

# TRUMP IS A CLEAR FAVORITE IN A PROSPECTIVE GOP PRIMARY; DESANTIS IS NOW THE CLEAR RUNNER UP

If the Republican presidential primary for the 2024 election was held today, who would you vote for? (GOP/IND voters)

| Donald Trump        | 41%              |
|---------------------|------------------|
| Ron DeSantis        | 12%              |
| Mike Pence          | 7%               |
| Nikki Haley         | <mark>4</mark> % |
| Ted Cruz            | <mark>4</mark> % |
| Marco Rubio         | 2%               |
| Tim Scott           | 1%               |
| Mike Pompeo         | 1%               |
| Someone else        | 9%               |
| Don't know / Unsure | 19%              |

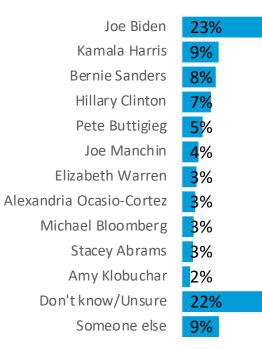
If former President Donald Trump does not run for president in 2024, who would you vote for in the GOP primary? (GOP/IND voters)

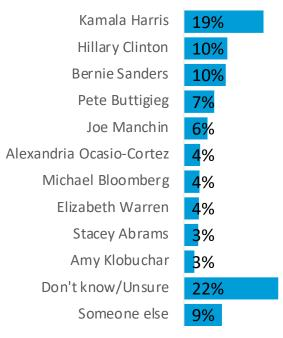


# IN DEMOCRATIC HORSERACE, BIDEN IS THE FAVORITE, BUT HE IS ONLY SUPPORTED BY JUST A QUARTER OF DEMOCRATIC VOTERS; HARRIS IS THE RUNNER UP

If the Democratic presidential primary for the 2024 election was held today, who would you vote for? (DEM/IND voters)

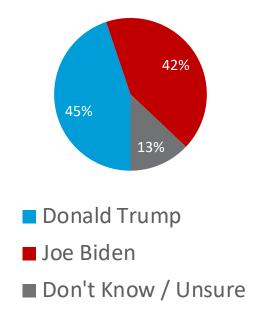
If President Biden decides not to run again in 2024, who would you prefer to be the Democratic candidate? (DEM/IND voters)



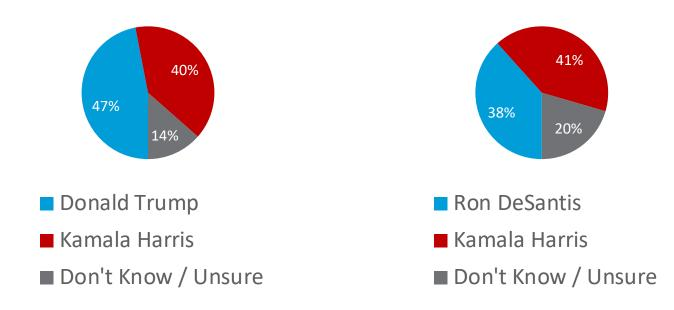


#### TRUMPS WINS HYPOTHETICAL HORSERACE VERSUS BIDEN OR HARRIS

If the 2024 election for President were held today and it was between Donald Trump, the Republican and Joe Biden, the Democrat, who would you vote for?



If the 2024 election for President were held today and it was between Donald Trump, the Republican and Kamala Harris, the Democrat, who would you vote for?



If the 2024 election for President were

held today and it was between Ron

DeSantis, the Republican and Kamala

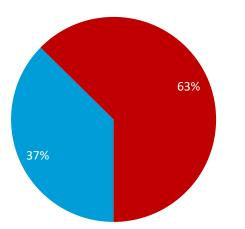
Harris, the Democrat, who would you

vote for?

H1: If the 2024 election for President were held today and it was between Donald Trump, the Republican and Joe Biden, the Democrat, who would you vote for?
H5: If the 2024 election for President were held today and it was between Donald Trump, the Republican and Kamala Harris, the Democrat, who would you vote for?
H7: If the 2024 election for President were held today and it was between Ron DeSantis, the Republican and Kamala Harris, the Democrat, who would you vote for?

# ABOUT SIX IN 10 VOTERS SAY BIDEN SHOULD FAVOR FISCAL RESPONSIBILITY OVER ENTITLEMENT EXPANSION

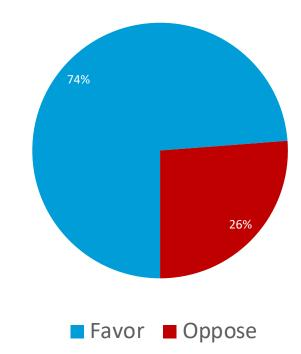
Do you think Joe Biden should continue to press for significant expansions in entitlements or should he instead look to become more fiscally responsible?



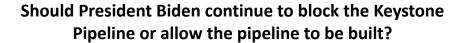
#### Continue to press for entitlement expansions

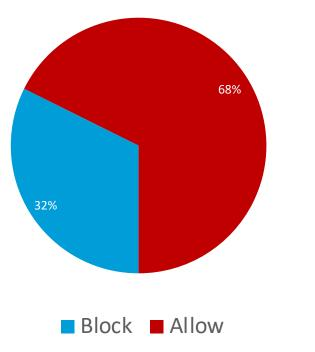
■ Look to become more fiscally responsible

#### Do you favor or oppose trying to reach a balanced budget or is that not necessary?

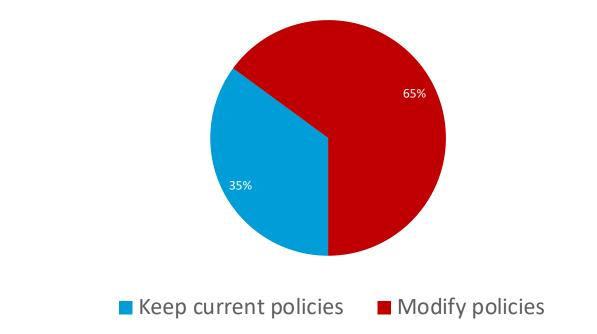


#### NEARLY TWO-THIRDS OF VOTERS WANT TO ALLOW THE KEYSTONE PIPELINE



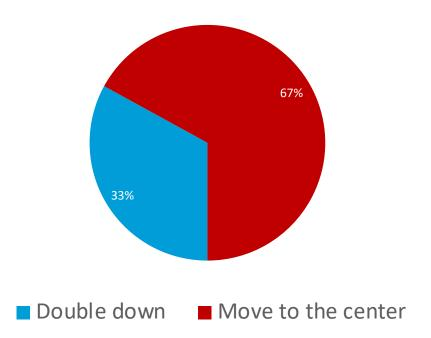


Should President Biden keep his current energy policies or modify them to make the transition from fossil fuels slower and to encourage energy independence?



#### TWO-THIRDS OF VOTERS WOULD LIKE TO SEE A MORE CENTRIST BIDEN

Should President Joe Biden double down on the ideas of progressive democrats like Bernie Sanders and Elizabeth Warren or move more to the center on key issues?

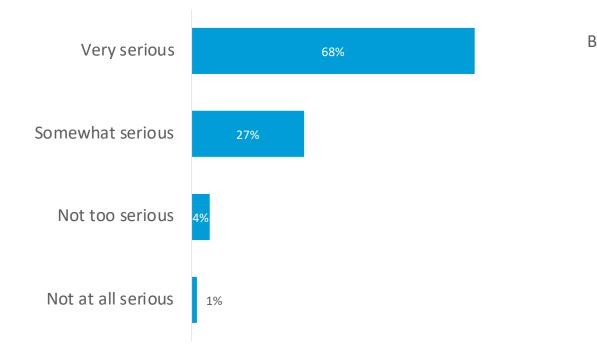


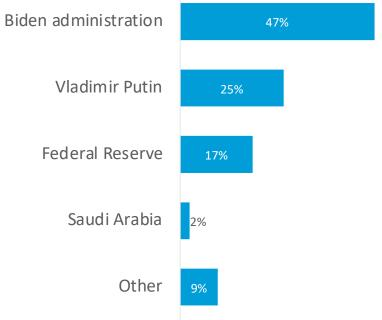
### INFLATION

# TWO-THIRDS OF VOTERS SAY INFLATION IS A VERY SERIOUS ISSUE RIGHT NOW AND PRIMARILY BLAME THE BIDEN ADMINISTRATION FOR IT

### Overall, how serious of an issue do you think inflation is for the country right now?

### What is primarily to blame for the surge in inflation?



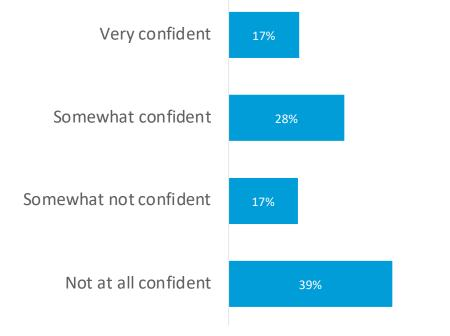


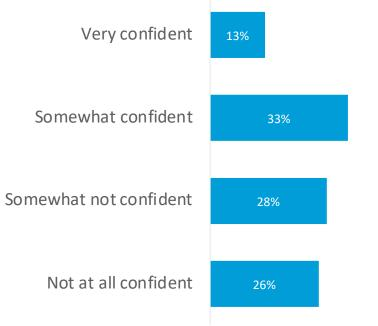
**INF1xAPR:** Overall, how serious of an issue do you think inflation is for the country right now? **INF2xAPR:** What is primarily to blame for the surge in inflation?

#### TRUST IS AN ISSUE: FEWER THAN HALF OF VOTERS ARE CONFIDENT EITHER THE BIDEN ADMINISTRATION OR THE FEDERAL RESERVE CAN FIGHT INFLATION

#### Are you confident or not confident in the Biden Administrations ability to fight rising inflation?

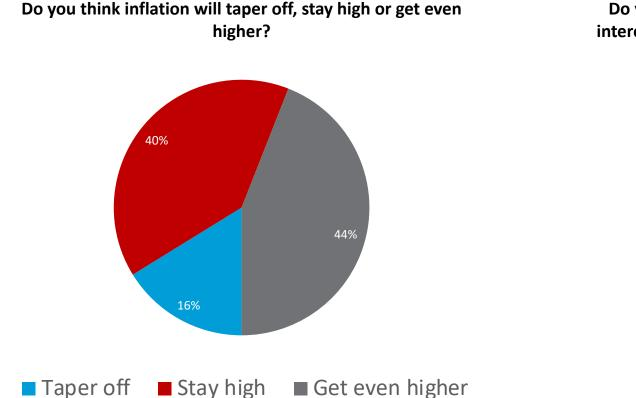
#### Are you confident or not confident in the Federal Reserve's ability to fight rising inflation?



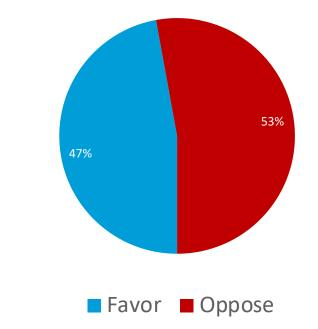


**INF3xAPR:** Are you confident or not confident in the Biden Administrations ability to fight rising inflation? **INF4xAPR:** Are you confident or not confident in the Federal Reserve's ability to fight rising inflation?

#### FEW VOTERS THINK THAT INFLATION WILL TAPER OFF AND THEY ARE ALSO CONCERNED ABOUT THE FEDERAL RESERVE RAISING INTEREST RATES TOO FAST



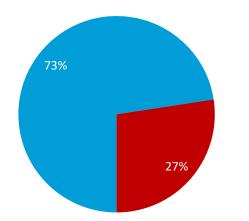
Do you favor the Federal Reserve aggressively raising interest rates to fight rising inflation or do you oppose it because that will do more harm than good?



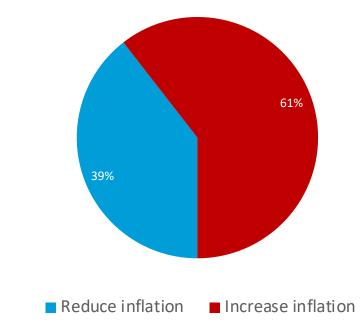
INF4xMAY: Do you favor the Federal Reserve aggressively raising interest rates to fight rising inflation or do you oppose it because that will do more harm than good?

#### MOST VOTERS SAY A NEW SPENDING BILL WOULD INCREASE INFLATION

Will relaxing regulations on the drilling of gas and oil in the United States help bring down inflation and provide relief for American families or will not have an effect on inflation and worse it will harm the environment?



Do you think a new bill with trillions in added spending on social programs and new taxes would reduce inflation or increase inflation?



Help bring down inflation and provide relief for American families

■ Not have an effect on inflation and will harm the environment

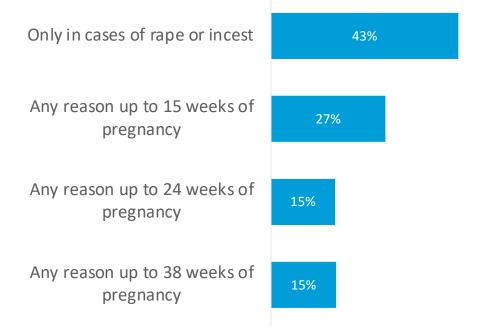
**INF5xAPR:** Will relaxing regulations on the drilling of gas and oil in the United States help bring down inflation and provide relief for American families or will not have an effect on inflation and worse it will harm the environment?

INF1xMay: Do you think a new bill with trillions in added spending on social programs and new taxes would reduce inflation or increase inflation?

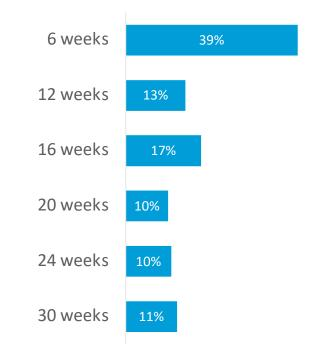
### **ABORTION**

# A PLURALITY OF VOTERS SAY ABORTION SHOULD ONLY BE PERMITTED IN CASES OF RAPE OR INCEST

#### Under what circumstances should a woman have the sole right to decide whether to have an abortion...?



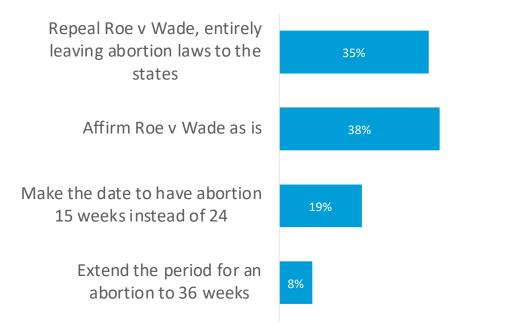
#### Do you think that a fetus is viable at...?



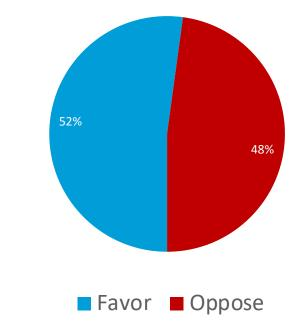
AB1xMay22: Under what circumstances should a woman have the sole right to decide whether to have an abortion...? AB2xMay22: Do you think that a fetus is viable at...?

#### FEW VOTERS FAVOR ALLOWING ABORTIONS UP TO 24 WEEKS OR BEYOND

In Roe v Wade the Supreme Court held that women had the right to have an abortion until the first 24 weeks of pregnancy. Do you think the Supreme Court should...?



If the supreme court cuts back Roe v Wade from 24 weeks to 20 weeks when people get an abortion without requiring state law approval, would you favor or oppose that change?

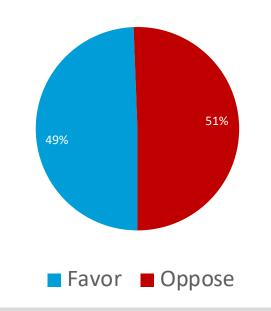


**AB3xMay22:** In Roe v Wade the Supreme Court held that women had the right to have an abortion until the first 24 weeks of pregnancy. Do you think the Supreme Court should...? **AB4xMay22:** If the supreme court cuts back Roe v Wade from 24 weeks to 20 weeks when people get an abortion without requiring state law approval, would you favor or oppose that change?

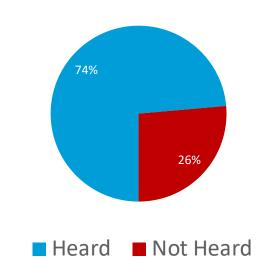
# VOTERS SPLIT ON WHETHER THE SUPREME COURT SHOULD ROLL BACK ROE V WADE ENTIRELY

| Row %       | Favor | Oppose |
|-------------|-------|--------|
| Democrat    | 35%   | 65%    |
| Republican  | 65%   | 35%    |
| Independent | 47%   | 53%    |
| Male        | 56%   | 44%    |
| Female      | 44%   | 56%    |
| 18-34       | 52%   | 48%    |
| 35-54       | 48%   | 52%    |
| 50-64       | 41%   | 59%    |
| 65+         | 47%   | 53%    |
| Urban       | 50%   | 50%    |
| Suburban    | 51%   | 49%    |
| Rural       | 49%   | 51%    |

If the court rolled back Roe v Wade entirely leaving all abortion laws to the states would you favor or oppose that change?



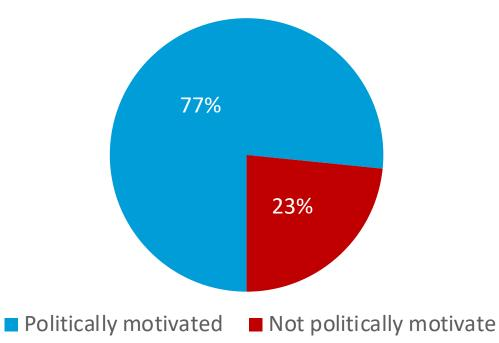
Compared to Nov. 2021 Results Favor: 46% (△↑3%) | Oppose: 54% (△↓3%) Have your heard or not heard about a recent Supreme Court draft opinion that was publicly leaked which showed the court overturning federal abortion rights granted by Roe vs. Wade and allowing states to decide abortion rights on their own?



AB5xMay22: If the court rolled back Roe v Wade entirely leaving all abortion laws to the states would you favor or oppose that change? AB6xMay22: Have your heard or not heard about a recent Supreme Court draft opinion that was publicly leaked which showed the court overturning federal abortion rights granted by Roe vs. Wade and allowing states to decide abortion rights on their own?

#### MOST SAY THAT THE 'LEAK' WAS POLITICALLY MOTIVATED

Do you believe this leak was politically motivated and intended to put public pressure on the workings of the court or not?



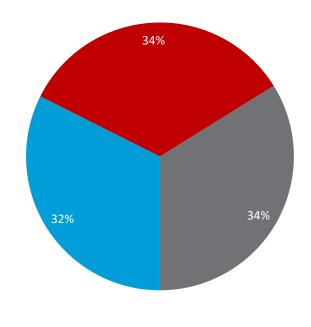
Do you think the leak will sway the final decision made by the Supreme Court or will it not impact that decision?



AB7xMay22: Do you believe this leak was politically motivated and intended to put public pressure on the workings of the court or not? AB78xMay22: Do you think the leak will sway the final decision made by the Supreme Court or will it not impact that decision?

#### THE NET EFFECT OF THE LEAK IS NEUTRAL ON HOW AMERICANS PLAN TO VOTE

#### Are you more likely to vote Democrat or Republican because of this leak, or will it not make a difference?



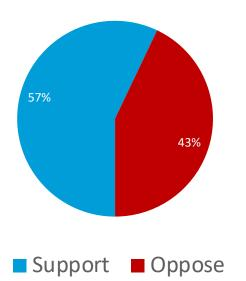
|                            | Democrat | GOP | IND/OTH | Male | Female |
|----------------------------|----------|-----|---------|------|--------|
| Democrat                   | 71%      | 4%  | 19%     | 32%  | 33%    |
| Republican                 | 6%       | 70% | 22%     | 39%  | 29%    |
| Does not make a difference | 23%      | 26% | 59%     | 29%  | 38%    |

Democrat Republican Does not make a difference

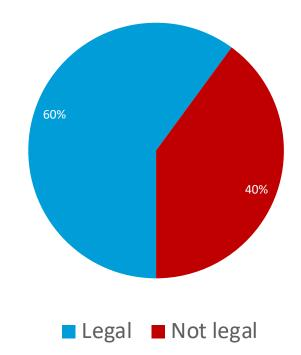
AB9xMay22: Are you more likely to vote Democrat or Republican because of this leak, or will it not make a difference? AB10xMay22: As a result of the draft opinion leak several major corporations announced that they will cover cross-state travel and medical expenses for employees who wish to have an abortion. Do you support or oppose businesses taking such decisions?

# MOST VOTER SUPPORT CORPORATIONS SUPPORTING WOMEN SEEKING TO TRAVEL TO OBTAIN AN ABORTION

As a result of the draft opinion leak several major corporations announced that they will cover cross-state travel and medical expenses for employees who wish to have an abortion. Do you support or oppose businesses taking such decisions?



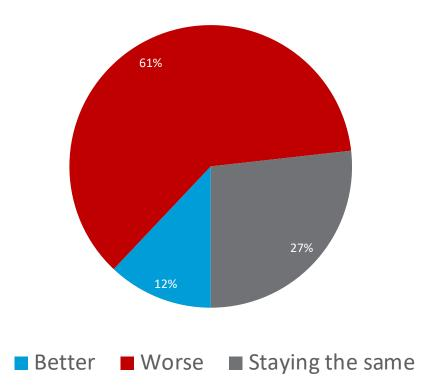
#### Do you think this type of support from corporations should be legal or not legal?



### GUNS

# SIX IN 10 VOTERS SAY GUN VIOLENCE IS GETTING WORSE; A PLURALITY BLAME EASY ACCESS TO GUNS

Do you think gun violence in the United States is getting better, getting worse, or staying about the same?



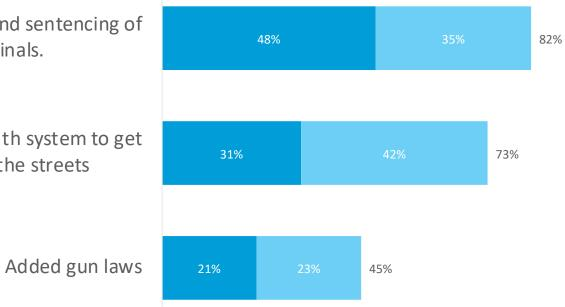
# TOUGHER PROSECUTION OF ARMED CRIMINALS WOULD DO THE MOST TO CURB GUN VIOLENCE, SAY VOTERS

#### Which would do the most to curb crime and violence?

- Which would do the most to curb crime and violence
- What is your second choice

Tougher prosecution and sentencing of armed criminals.

Revamping our mental health system to get more mentally ill off the streets



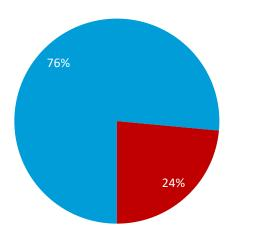
# A PLURALITY OF VOTERS SAY THE RECENT MASS SHOOTINGS ARE A RESULT OF MENTAL ILLNESS; THREE IN FOUR SUPPORT

Do you think most <u>gun violence</u> is related to mental illness, urban gangs, or easy access to guns? Are the recent <u>mass shootings</u> a result of racism, mental illness, or lack of tough gun laws?

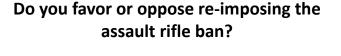


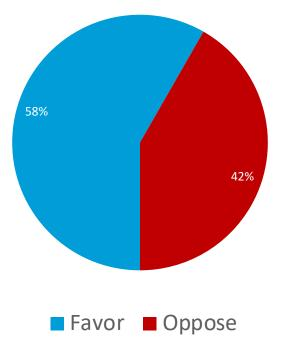
# OVER 3 IN 4 VOTERS SUPPORT INCREASING THE MINIMUM GUN-PURCHASING AGE TO 21

Should the Biden administration ask Congress to pass legislation to raise the minimum age for purchasing guns from 18 to 21 years old?

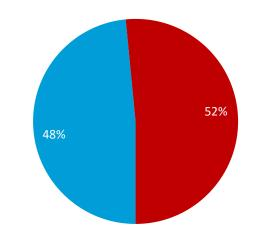


Yes, raise the minimum age to 21
No, keep the minimum age at 18





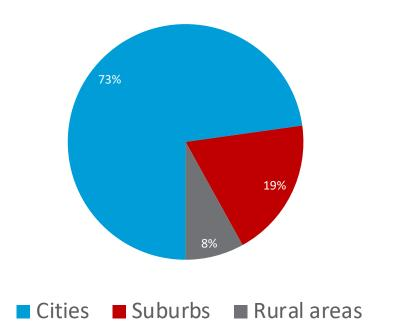
Which is a higher priority -- putting restrictions on assault rifles or Improving funding for mental health?



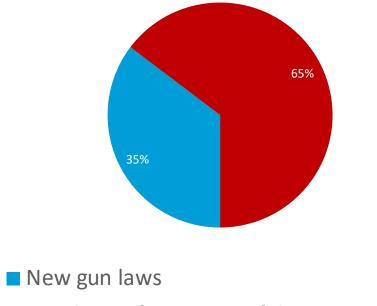
Putting restrictions on assault riflesImproving funding for mental health

## TOUGHER ENFORCEMENT OF EXISTING GUN LAWS IS PREFERRED OVER NEW GUN LAWS

Do you think that the laws related to better controlling guns are needed more in the cities, the suburbs or the rural areas?



Do you think we primarily need new gun laws or tougher enforcement of the ones we have?

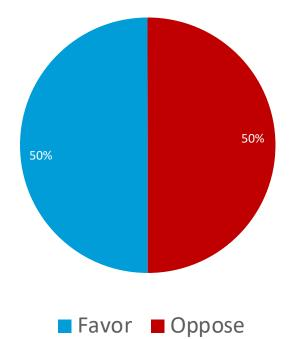


Tougher enforcement of the ones we have

**GUNS9xMay22:** Do you think that the laws related to better controlling guns are needed more in the cities, the suburbs or the rural areas? **GUNS13xMay22X:** Do you think we primarily need new gun laws or tougher enforcement of the ones we have?

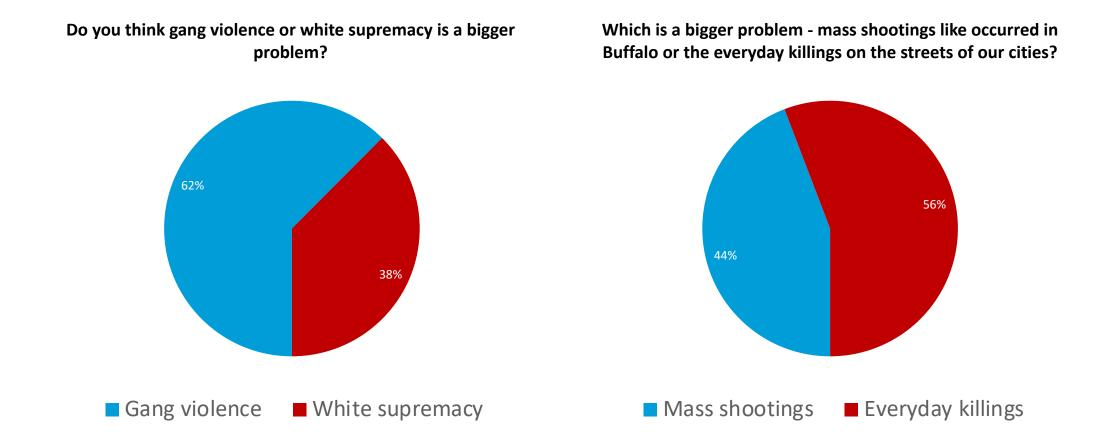
#### VOTERS ARE SPLIT ON THEIR OPPOSITION OF 'STOP-AND-FRISK'; ALMOST TWO-THIRDS BLAME RACISM FOR THE RECENT ATTACK IN BUFFALO

Do you favor stop and frisk of people in urban areas to deter gun crime or do you oppose them as discriminatory?



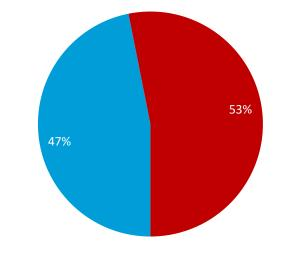
| Row %                                  | Favor | Oppose |
|--|-------|--------|
| Democrat                               | 48%   | 52%    |
| Republican                             | 57%   | 43%    |
| Independent                            | 44%   | 56%    |
| Male                                   | 54%   | 46%    |
| Female                                 | 46%   | 54%    |
| White                                  | 52%   | 48%    |
| Black or African<br>American           | 38%   | 62%    |
| Hispanic, Latino, or<br>Spanish origin | 52%   | 48%    |
| 18-34                                  | 46%   | 54%    |
| 35-54                                  | 47%   | 53%    |
| 50-64                                  | 50%   | 50%    |
| 65+                                    | 56%   | 44%    |
| Urban                                  | 51%   | 49%    |
| Suburban                               | 52%   | 48%    |
| Rural                                  | 43%   | 57%    |

#### GANG VIOLENCE IS A BIGGER ISSUE THAN WHITE SUPREMACY



**GUNS15xMay22:** Do you think gang violence or white supremacy is a bigger problem? **GUNS16xMay22:** Which is a bigger problem - mass shootings like occurred in Buffalo or the everyday killings on the streets of our cities?

#### VOTERS ARE SPLIT ON HOW BIDEN HANDLES ISSUES OF MASS VIOLENCE



Do you think President Biden, when violence occurs, tries to bring the country together or tries to use the incidents more for political advantage?

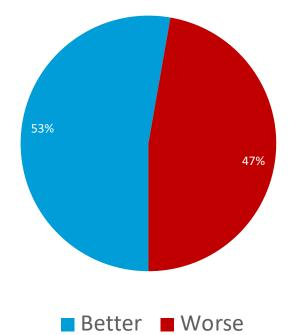
Tries to bring the country togetherUses the incidents for political advantage

| Row %                                  | Tries to bring the country together | Uses the incidents<br>for political<br>advantage |
|--|-------------------------------------|--|
| Democrat                               | 76%                                 | 24%  |
| Republican                             | 23%                                 | 77%  |
| Independent                            | 40%                                 | 60%  |
| Male                                   | 46%                                 | 54%  |
| Female                                 | 48%                                 | 52%  |
| White                                  | 43%                                 | 57%  |
| Black or African American              | 57%                                 | 43%  |
| Hispanic, Latino, or Spanish<br>origin | 58%                                 | 42%  |
| 18-34                                  | 52%                                 | 48%  |
| 35-54                                  | 45%                                 | 55%  |
| 50-64                                  | 42%                                 | 58%  |
| 65+                                    | 49%                                 | 51%  |

### TWITTER

#### A SMALL MAJORITY OF VOTERS BELIEVE ELON MUSK WILL MAKE TWITTER BETTER

Do you think Elon Musk, if he buys twitter, will make it better or worse as a social media platform?

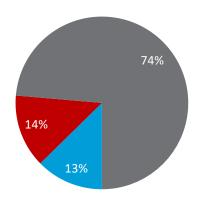


| Row %                                  | Better | Worse |
|--|--------|-------|
| Democrat                               | 53%    | 47%   |
| Republican                             | 36%    | 64%   |
| Independent                            | 69%    | 31%   |
| Male                                   | 55%    | 45%   |
| Female                                 | 59%    | 41%   |
| White                                  | 48%    | 52%   |
| Black or African<br>American           | 58%    | 42%   |
| Hispanic, Latino, or<br>Spanish origin | 44%    | 56%   |
| 18-34                                  | 44%    | 56%   |
| 35-54                                  | 53%    | 47%   |
| 50-64                                  | 53%    | 47%   |
| 65+                                    | 53%    | 47%   |
| Urban                                  | 52%    | 48%   |
| Suburban                               | 53%    | 47%   |
| Rural                                  | 54%    | 46%   |

TWI1xMay22: Do you think Elon musk, if he buys twitter, will make it better or worse as a social media platform? TWI2xMay22: Do you think Twitter should favor speech from the left, favor speech from the right, or be politically neutral in its approach?

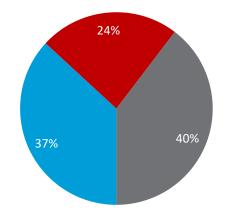
### MOST VOTERS SAY TWITTER SHOULD BE POLITICALLY NEUTRAL, BUT ARE LESS CERTAIN ABOUT HOW IT OPERATES NOW

Do you think Twitter should favor speech from the left, favor speech from the right, or be politically neutral in its approach?



Favor speech from the left
Favor speech from the right
Be politically neutral

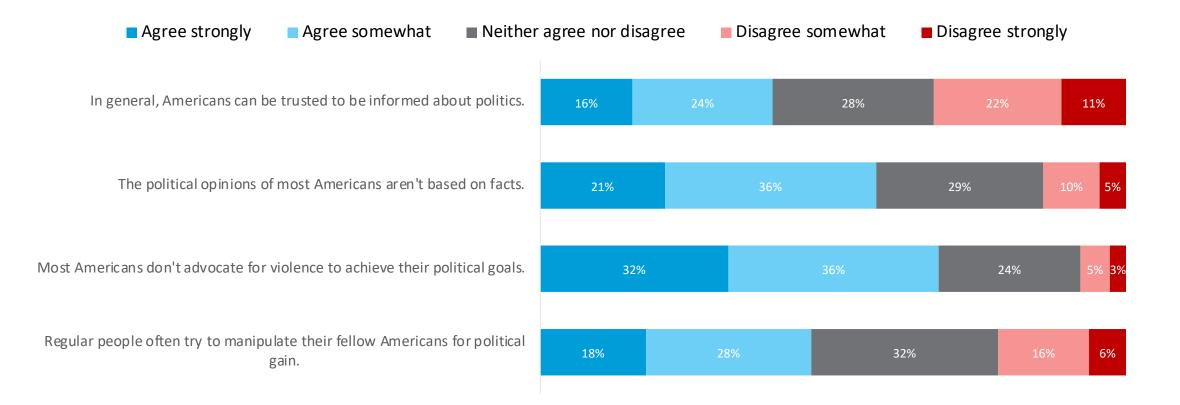
Do you think Twitter today favors speech from the left, favors speech from the right, or is politically neutral?



- Currently favors speech from the left
- Currently favors speech from the right
- Politically neutral

### FEW VOTERS SAY AMERICANS CAN BE TRUSTED TO BE PROPERLY INFORMED ABOUT POLITICAL TOPICS

Now we want to know some of your thoughts about regular Americans.



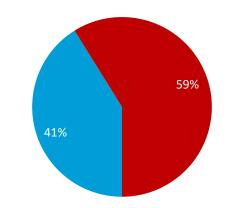
HARxMay22: Now we want to know some of your thoughts about regular Americans. Please indicate whether you agree strongly, agree somewhat, neither agree nor disagree, disagree somewhat, or disagree strongly with the following statements.

### GENDER

#### MOST SAY THAT ALLOWING KIDS TO PICK THEIR OWN PRONOUNS WOULD CONFUSE THEM, AND THEY WOULD PREFER KIDS ARE CALLED BY THEIR SEX

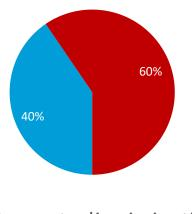
| Row %       | Kids should<br>be able to<br>pick their<br>pronouns | Called by<br>their sex |
|-------------|---|------------------------|
| Democrat    | 61%   | 39%                    |
| Republican  | 23%   | 77%                    |
| Independent | 36%   | 64%                    |
| Male        | 40%   | 60%                    |
| Female      | 41%   | 59%                    |
| 18-34       | 56%   | 44%                    |
| 35-54       | 43%   | 57%                    |
| 50-64       | 33%   | 67%                    |
| 65+         | 30%   | 70%                    |
| Parent      | 41%   | 59%                    |
| Non-Parent  | 42%   | 58%                    |
| Urban       | 53%   | 47%                    |
| Suburban    | 37%   | 63%                    |
| Rural       | 31%   | 69%                    |

Do you think that kids should be able to pick their pronouns - he, she or they - or do you think they should be called by their sex?



- Kids should be able to pick their pronouns
- Called by their sex

Is allowing kids to pick their own pronouns a move that prevents discrimination against transgender students or do you think it is excessive measure that does more to confuse kids about their sex?



Prevents discrimination

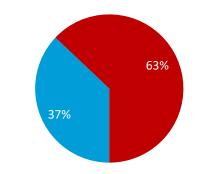
Confuses kids

TWI4xMay22: Do you think that kids should be able to pick their pronouns - he, she or they - or do you think they should be called by their sex? TWI5xMay22: Is allowing kids to pick their own pronouns a move that prevents discrimination against transgender students or do you think it is excessive measure that does more to confuse kids about their sex?

# MOST VOTERS SAY TEACHERS SHOULD BE ALLOWED TO CALL THEIR STUDENTS WHATEVER THEY WANT

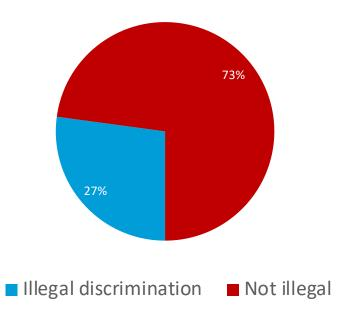
| Row %       | Teacher should<br>be required to<br>use kids'<br>preferred<br>pronouns | Teachers<br>should have<br>discretion |
|-------------|--|---------------------------------------|
| Democrat    | 56%  | 44%                                   |
| Republican  | 21%  | 79%                                   |
| Independent | 33%  | 67%                                   |
| Male        | 34%  | 66%                                   |
| Female      | 39%  | 61%                                   |
| 18-34       | 54%  | 46%                                   |
| 35-54       | 42%  | 58%                                   |
| 55+         | 27%  | 73%                                   |
| Parent      | 38%  | 62%                                   |
| Non-Parent  | 37%  | 63%                                   |
| Urban       | 46%  | 54%                                   |
| Suburban    | 34%  | 66%                                   |
| Rural       | 30%  | 70%                                   |

Do you think teachers should be required to use pronouns that kids say they want used under penalty of losing their job or should teachers have discretion to use pronouns as they see appropriate?



- Teacher should be required to use kids' preferred pronouns
- Teachers should have discretion

Do you think it should be classified as illegal discrimination if you fail to use someone's selected pronouns or should that not be illegal?



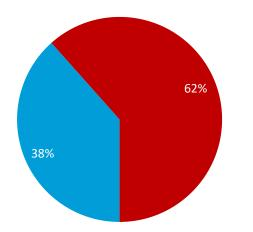
**TWI6xMay22:** Do you think teachers should be required to use pronouns that kids say they want used under penalty of losing their job or should teachers have discretion to use pronouns as they see appropriate?

TWI7xMay22: Do you think it should be classified as illegal discrimination if you fail to use someone's selected pronouns or should that not be illegal?

### UKRAINE

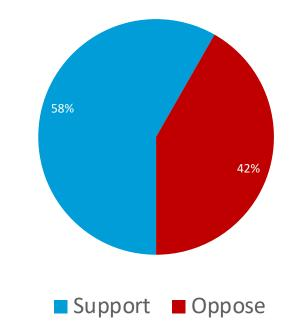
### MOST VOTERS SAY THAT BIDEN AND NATO SHOULD ENACT MORE PUNISHING MEASURES AGAINST RUSSIA; A MAJORITY SUPPORT \$30 BN IN MILITARY EQUIPMENT FOR UKRAINIANS

Have President Biden and NATO allies gone far enough in sanctioning Russia for its invasion of Ukraine, or do they need to roll out more punishing measures on Russia?



- Gone far enough in sanctioning Russia
- Need to roll out more punishing measures

Do you support or oppose the United States sending another \$30 billion in military equipment for Ukrainians to protect themselves from continued Russian assaults?



**UKR1xMay22:** Have President Biden and NATO allies gone far enough in sanctioning Russia for its invasion of Ukraine, or do they need to roll out more punishing measures on Russia? **UKR2xMay22:** Do you support or oppose the United States sending another \$30 billion in military equipment for Ukrainians to protect themselves from continued Russian assaults?

#### AN OVERWHELMING MAJORITY SUPPORT FINLAND AND SWEDEN JOINING NATO

Do you support or oppose the United States reviving Lend-Lease legislation from the 1940s to be able to provide Ukraine food, oil, warships, aircraft and other weapons in exchange for future payments of today's support and handouts? Do you support Finland and Sweden joining NATO as a response to Russia's invasion of Ukraine or do you oppose it because despite the fears of these two countries their NATO entry is not needed and a possible provocation to Russia?



**UKR3xMay22:** Do you support or oppose the United States reviving Lend-Lease legislation from the 1940s to be able to provide Ukraine food, oil, warships, aircraft and other weapons in exchange for future payments of today's support and handouts?

**UKR4xMay22:** Do you support Finland and Sweden joining NATO as a response to Russia's invasion of Ukraine or do you oppose it because despite the fears of these two countries their NATO entry is not needed and a possible provocation to Russia?

### COVID / VACCINE

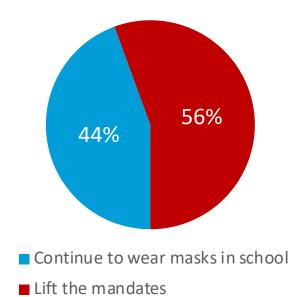
# VOTERS ARE SPLIT OVER MASK MANDATES FOR MASS TRANSIT; SLIM MAJORITY OPPOSE FOR KIDS IN SCHOOL

|  | Favor | Oppose |
|--|-------|--------|
| Democrat                               | 72%   | 28%    |
| Republican                             | 31%   | 69%    |
| Independent                            | 45%   | 55%    |
| Other                                  | 49%   | 51%    |
| Male                                   | 48%   | 52%    |
| Female                                 | 52%   | 48%    |
| White                                  | 47%   | 53%    |
| Black or African<br>American           | 55%   | 45%    |
| Hispanic, Latino, or<br>Spanish origin | 56%   | 44%    |
| 18-34                                  | 48%   | 52%    |
| 35-54                                  | 47%   | 53%    |
| 50-64                                  | 48%   | 52%    |
| 65+                                    | 58%   | 42%    |
| Urban                                  | 59%   | 41%    |
| Suburban                               | 49%   | 51%    |
| Rural                                  | 40%   | 60%    |

requiring passengers to wear masks at almost all times -- for planes, trains and other forms of transportation? 50% 50% ■ Favor ■ Oppose

Do you favor or oppose mask mandates -

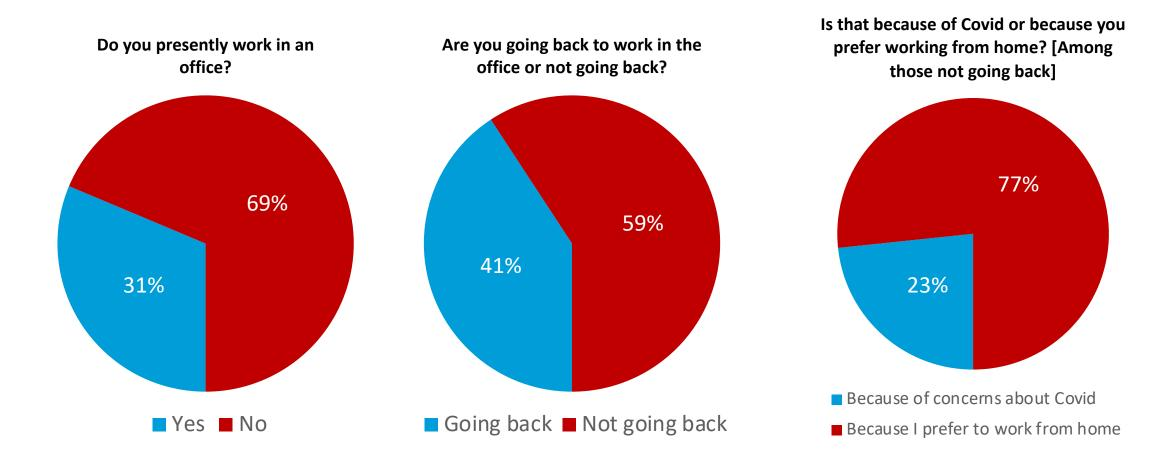
Do you think kids in school should have to continue to weak masks all day in school or is it time to lift those mandates?



|  | Wear<br>Masks | Lift<br>Man-<br>dates |
|--|---------------|-----------------------|
| Democrat                               | 65%           | 35%                   |
| Republican                             | 25%           | 75%                   |
| Independent                            | 39%           | 61%                   |
| Other                                  | 55%           | 45%                   |
| Male                                   | 43%           | 57%                   |
| Female                                 | 44%           | 56%                   |
| White                                  | 38%           | 62%                   |
| Black or African<br>American           | 59%           | 41%                   |
| Hispanic, Latino,<br>or Spanish origin | 51%           | 49%                   |
| 18-34                                  | 53%           | 47%                   |
| 35-49                                  | 44%           | 56%                   |
| 50-64                                  | 38%           | 62%                   |
| 65+                                    | 41%           | 59%                   |
| Urban                                  | 55%           | 45%                   |
| Suburban                               | 41%           | 59%                   |
| Rural                                  | 35%           | 65%                   |
|  |               |                       |

**COV1xAPR:** Do you favor or oppose mask mandates – requiring passengers to wear masks at almost all times -- for planes, trains and other forms of transportation? **COV202:** Do you think kids in school should have to continue to weak masks all day in school or is it time to lift those mandates?

#### MOST VOTERS SAY THEY WILL NOT RETURN TO AN OFFICE



COV203: Do you presently work in an office?COV204: Are you going back to work in the office or not going back?COV205: Is that because of Covid or because you prefer working from home?